

Sterlite Technologies Limited

Godrej Millennium, 9, Koregoan Road, Pune 411 001. Maharashtra, India Phone: +91-20-30514000 Fax: +91-20-30514113

www.sterlitetech.com

October 24, 2019

BSE Limited

Corporate Relations Department 1st Floor, New Trading Ring, Phiroze Jeejeebhoy Towers, Dalal Street, Mumbai 400 001

National Stock Exchange of India Ltd

Exchange Plaza, 5th Floor, C/1, G-Block, Bandra-Kurla Complex, Bandra (East), Mumbai 400 051

Scrip Code: 532374; Scrip ID: STRTECH

Symbol: STRTECH

Dear Sirs,

Sub: Intimation under Regulations 30 and 33 of the Securities and Exchange Board of India (Listing Obligations and Disclosure Requirements) Regulations, 2015, as amended

With reference to our letter dated October 15, 2019, we wish to inform you that the Board of Directors (the "Board") of Sterlite Technologies Limited (the "Company"), at its meeting held on October 24, 2019, has approved un-audited Financial Results (Standalone and Consolidated) of the Company for the quarter and half year ended September 30, 2019.

In this regard, please find enclosed:

- (i) Press Release and Investor Presentation on Financial Results.
- (ii) Un-audited Consolidated and Standalone Financial Results; and
- (iii) Limited Review Report on the aforesaid Quarterly Financial Result

We request you to take the aforesaid on records.

Thanking you.

Yours sincerely,

For Sterlite Technologies Limited

Amit Deshpande

Company Secretary (ACS 17551)

Enclosures: As above



Sterlite Technologies Limited

Godrej Millennium, 9, Koregoan Road, Pune 411 001, Maharashtra, India Phone: +91-20-30514000 Fax: +91-20-30514113 www.stl.tech

PRESS RELEASE

FOR IMMEDIATE DISSEMINATION

STL continues on growth trajectory recording 25% YoY increase in revenues

- Enhanced Data Centre capability with the acquisition of design leader, IDS Group
- Developed disruptive data network solutions for 5G, virtual access networks and secure sensing
- Accelerated technology investment towards \$75Bn addressable market

Pune, India – October 24, 2019: STL [NSE: STRTECH], a global data network solutions company, today announced financial results for the second quarter ending September 30, 2019, continuing on growth trajectory with a 25% growth in revenues on YoY basis. While growth in the sector has been sluggish, STL's strong revenue growth is a testimony of the company's differentiated value proposition in delivering end-to-end data network solutions to its customers globally.

H1, FY20 - Growth Momentum continues

- **Expanding Horizons:** Increased Global footprint, addition of 26 marquee clients with 2 new geographies and establishing US presence in the Silicon Valley.
- Attracting Global Talent: Strengthened technology and talent by bringing on-board industry experts, customer solution specialists and application engineers across Europe, Africa and the US.
- **Deepening Customer Engagement:** Collaborated with Tier-1 Global Telcos to demonstrate solutions for their next generation networks at consultative design thinking workshops TechSparks.
- **Setting up Industry 4.0 manufacturing:** Successfully commissioned our state-of-the-art glass manufacturing facility in Aurangabad, India.
- Scaling up on execution: Completed Kakinada Smart city, a one of its kind project, with technologies for mobility, situational awareness, traffic control, smart lighting, public safety and security.
- **Empowering the Community**: Partnered with Common Services Centres (CSC) to train 1,00,000 village-level entrepreneurs (VLEs) in fibre deployment and maintenance.
- Focusing on Environmental Sustainability: Continued commitment to sustainability with Zero Waste to Landfill Certification for fibre cable manufacturing plant in Rakholi, India.

Investing for the Future- Towards a \$75Bn Roadmap

- Preparing for 5G Readiness: Launched disruptive data network solutions such as 5G Edge Mantra, Stellar Fibre, Mantra PODS, LEAD360 2.0, Sensron+ at the India Mobile Congress (IMC) 2019. This solution suite enables hyperscale, low latency networks with increased security for varied applications.
- Accelerating investments in Technology: Increased investments in R&D towards programmable software and passive connectivity solutions.
- Augmenting capabilities on Data Centre: Acquired IDS Group in the UK, marking STL's entry into specialised Inside Data Centre space with design and deployment capability.



Sterlite Technologies Limited

Godrej Millennium, 9, Koregoan Road, Pune 411 001, Maharashtra, India Phone: +91-20-30514000 Fax: +91-20-30514113 www.stl.tech

Q2FY20 Financial Highlights

Revenue: Rs. 1,360 crore, up 25% YoY

EBITDA: Rs. 298 crore, up 7% YoY

PAT: Rs. 160 crore, up 22% YoY

Exports at 38% of revenue

"Data, analytics and customer experience are the primary drivers of exponential growth in the industry today. This is that early moment in the connected future when we can adopt new technologies and drive inclusive growth", mentioned **Dr. Anand Agarwal, Group CEO, STL.** "Technology led innovation is at the core of STL. We are constantly innovating data network design from connectivity to customer experience for creating differentiated solutions for our customers across the globe."

To know more about the company's strategy and Q2, FY 20 results, please log in to Analyst Call today at 5 pm.

About STL - Sterlite Technologies Ltd:

STL is a global leader in end-to-end data network solutions.

We design and deploy high-capacity converged fibre and wireless networks. With expertise ranging from optical fibre and cables, hyper-scale network design, and deployment and network software, we are the industry's leading integrated solutions provider for global data networks. We partner with global telecom companies, cloud companies, citizen networks and large enterprises to design, build and manage such cloud-native software-defined networks.

STL has innovation at its core. With intense focus on end-to-end network solutions development, we conduct fundamental research in next-generation network applications at our Centres of Excellence. STL has a strong global presence with next-gen optical preform, fibre and cable manufacturing facilities in India, Italy, China and Brazil, along with two software-development centres across India and one datacentre design facility in the UK.

STL.tech | Twitter | LinkedIn | YouTube

For more information, contact:

Media Relations	Corporate Communications
Guneet Kaur	Vinay Rawat
Phone: +91. 8968909392	Phone: +91. 8669981631
Guneet.kaur@genesis-bcw.com	vinay.rawat@stl.tech



Earnings Call Q2 FY'20

24th October 2019



Safe Harbour



Certain words and statements in this communication concerning Sterlite Technologies Limited ("the Company") and its prospects, and other statements relating to the Company's expected financial position, business strategy, the future development of the Company's operations and the general economy in India & global markets, are forward looking statements.

Such statements involve known and unknown risks, uncertainties and other factors, which may cause actual results, performance or achievements of the Company, or industry results, to differ materially from those expressed or implied by such forward-looking statements.

Such forward-looking statements are based on numerous assumptions regarding the Company's present and future business strategies and the environment in which the Company will operate in the future.

The important factors that could cause actual results, performance or achievements to differ materially from such forward-looking statements include, among others, changes in government policies or regulations of India and, in particular, changes relating to the administration of the Company's industry, and changes in general economic, business and credit conditions in India.

The information contained in this presentation is only current as of its date and has not been independently verified. No express or implied representation or warranty is made as to, and no reliance should be placed on, the accuracy, fairness or completeness of the information presented or contained in this presentation. None of the Company or any of its affiliates, advisers or representatives accepts any liability whatsoever for any loss howsoever arising from any information presented or contained in this presentation. Please note that the past performance of the Company is not, and should not be considered as, indicative of future results. Furthermore, no person is authorized to give any information or make any representation which is not contained in, or is inconsistent with, this presentation. Any such extraneous or inconsistent information or representation, if given or made, should not be relied upon as having been authorized by or on behalf of the Company.

The Company may alter, modify or otherwise change in any manner the contents of this presentation, without obligation to notify any person of such revision or changes.

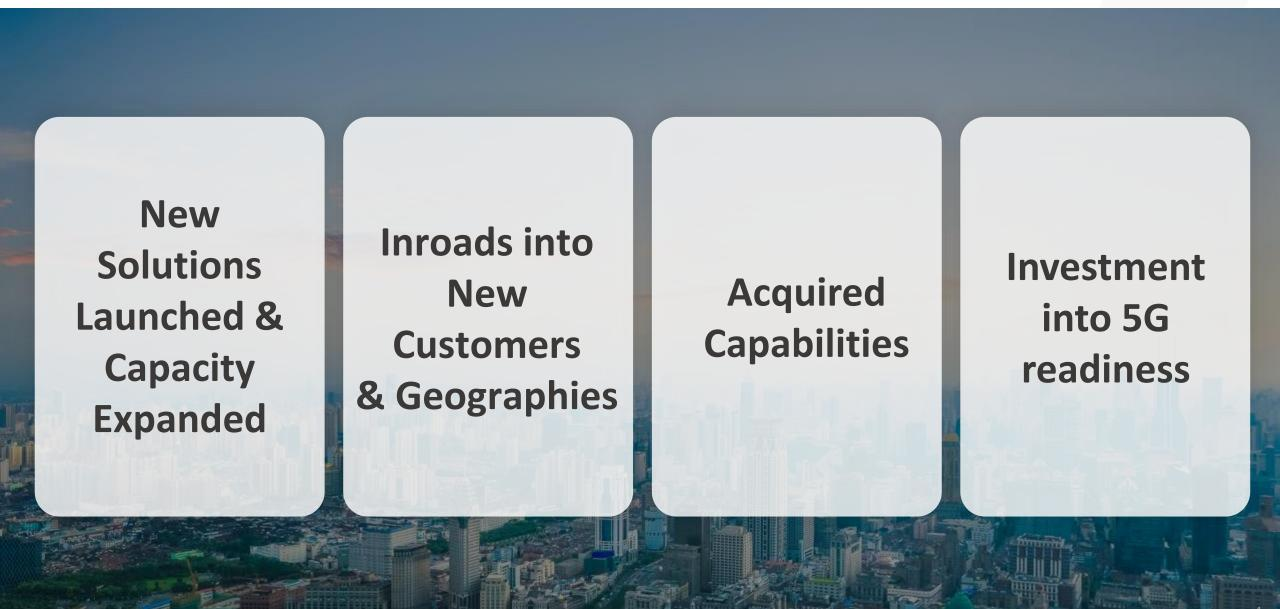
Persons should consult their own financial or tax adviser if in doubt about the treatment of the transaction for themselves

These materials are confidential, are being given solely for your information and for your use, and may not be copied, reproduced or redistributed to any other person in any manner. The distribution of this presentation in certain jurisdictions may be restricted by law. Accordingly, any persons in possession of this presentation should inform themselves about and observe any such restrictions

Year till date H1 FY'20







H1 FY'20: New Solutions Launched & Capacity Expanded



New **Solutions** Launched & **Capacity Expanded**











Affordable & Edge

Engagement



















Hyper Scale Optical









On boarded

New Capacity

State of the Art plant, set up in record time!

H1 FY'20: Inroads into New Customers & Geographies



Inroads into New **Customers** & Geographies



Expanding horizon

Servicing Global Customers with Network Integration & Design!



Serving News Customers

26 new organically; Inorganically – 2 Key customers with several others



Serving New Countries

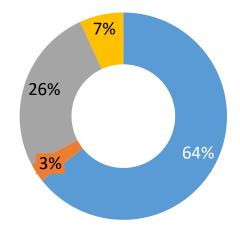
Inroads of connectivity products into 2 new countries



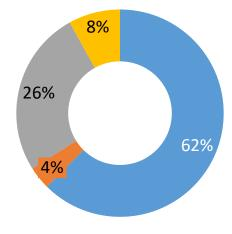
Extended offerings

Passive connectivity products offerings to end customers





Q2 FY'20 Revenue

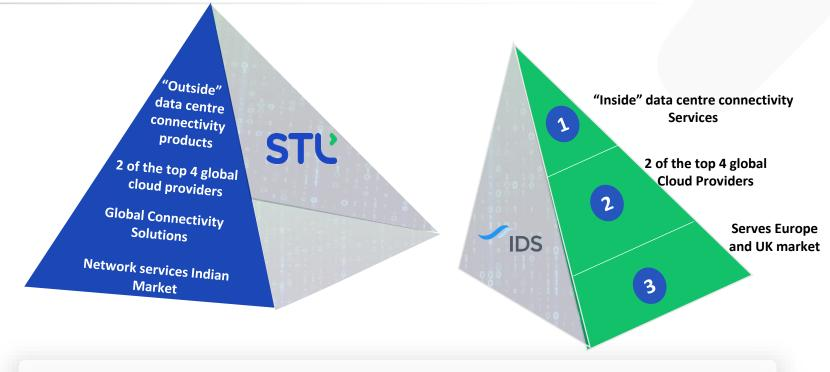


China Europe **ROW**

H1 FY'20: Acquired New Capabilities




Acquired Capabilities



With IDS, STL now has access to 3 of the top 4 global cloud providers







Accelerated Investments in R&D towards

5G

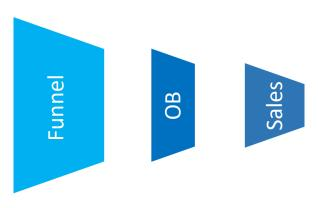
Evidenced by



Increased Customer Traction



Day long tech sparks



Attracting Global Best Talent



Silviu Moscovici Chief Customer Officer



Stan Fiala Head Customer Business Unit- APAC



Peter Arnoff
PLM Head – OF & OFC

Industry Recognitions







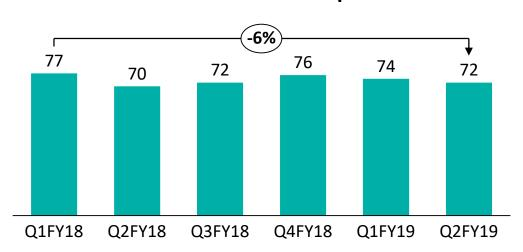
Outlook for H2 FY'20 & Beyond



2019 - Year of Pause for Telco Industry Globally



Global Telco Capex



Flattish Capex: Global Telcos decline by

2.5% in last 6 Qtrs

Macro Trends across the Industry

A Co-building and Sharing of 5G Mobile Assess Network:





B Divestment of Fiber assets







C Transition phase b/w 4G and 5G

4G Capex



5**G**

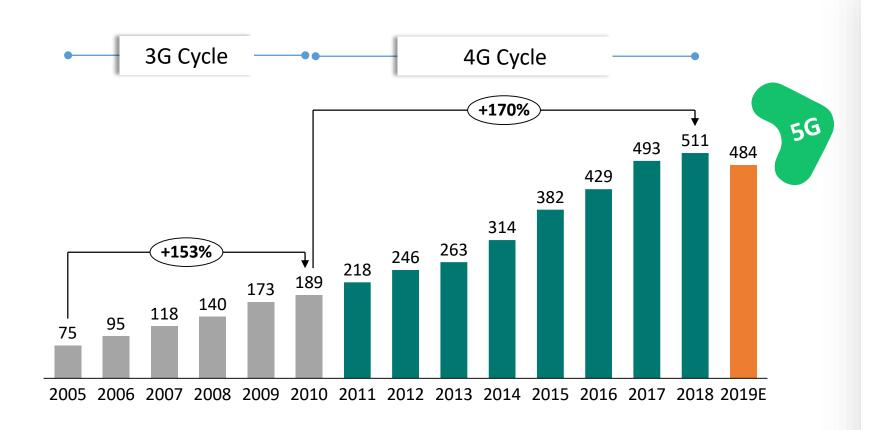


Globally Telcos gearing up for investments

Source: Company, Industry Estimates

Global Fiber Demand to see a Decline in 2019 after 15 years of Y-O-Y Growth





- The dip is largely on account of China slowing down after a massive 4G build out
- India is also showing signs of weakened demand on account of Jio spending pause and other incumbents deferring their capex investments

Fiber Demand across Geographies

CY'19E vs CY'18

N. America

8% Growth

CHINA



13% Degrowth

EUROPE



Fastest growing market 9% Growth

INDIA



18% Degrowth

We Are Currently Seeing Signs of Order Deferment and Slow Uptake From our Customers Globally



Impact

- Resulting in flattish volumes for fiber and cable coupled with lower than expected network creation for Indian Telcos
- Low order booking during H1 FY'20, vs our initial estimates
- Some pricing pressures because of short term over supply situation created to address the expected 5G demand in future

FY'20 Outlook

- H2 profitability expected to be weaker than H1 (as of current visibility)
- Bottom line impact because of low utilization of new capacities created
- Revenue growth to continue, led by our network integration vertical
- Higher interest cost and depreciation cost vs last year, partially offset by reduction in tax rates
- Accelerated Investments in R&D towards 5G

We remain excited on the future prospects of our Industry



5G

has arrived Massive Data Centres

by cloud companies

Connected Everything

Enterprises embrace IoT

Virtualization

Software disrupting networks

Characteristics of these New Age Networks



Denser Networks



Vendor neutral and disaggregated



Deep Fiberization



Compute and storage at the Edge

5G is now a reality, with a strong 10 year capex cycle



15

Data rich communications Agile Automation

Industrial IoT requirements

Ultra reliable low-latency

communication (URLLC)

Machine enhanced decision making

Virtualisation

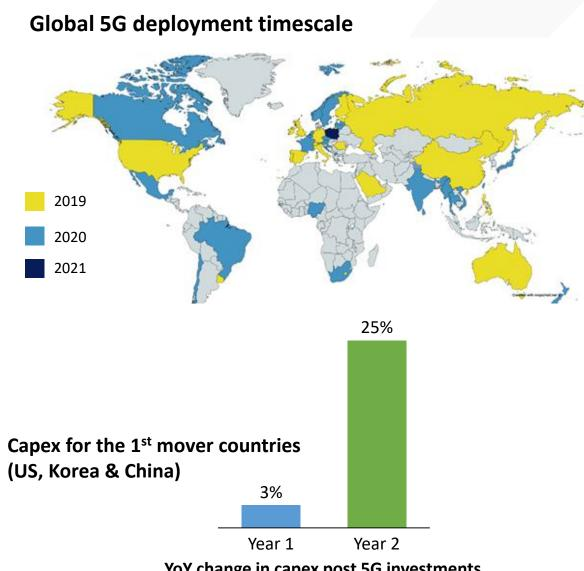
Private 5G Networks

Time Sensitive Networking (TSN)

Licensed, shared & Unlicensed spectrum

Massive/Critical machine type communication

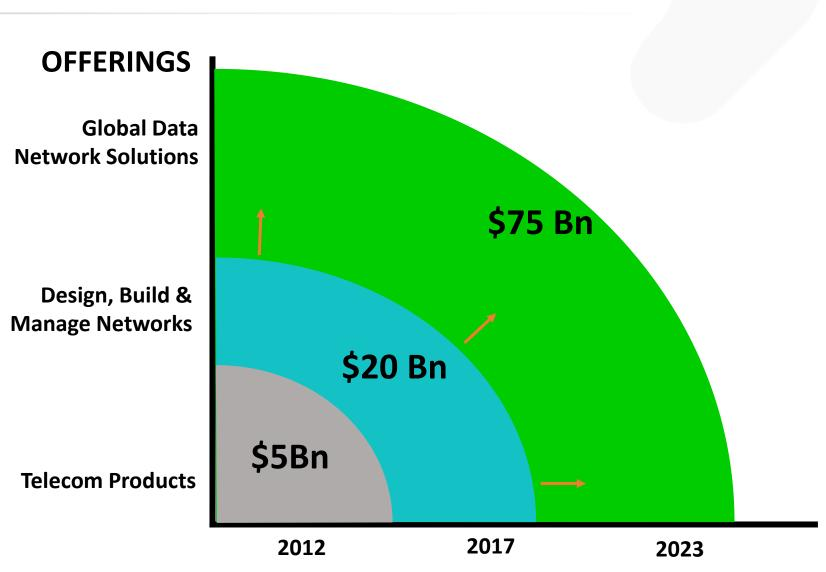
- √ 25 countries to have multi-city commercially available 5G services by the end of 2019
- Majority to happen in 2020



Our Strategy: To increase our addressable market and be more relevant to our customers







Q2 FY'20 Performance



Q2FY'20 – Sustainable Delivery of Performance





₹ 1,360 Cr Revenue 25% Y-o-Y increase



₹ 298 Cr EBITDA 7% Y-o-Y increase



₹ 160 Cr
PAT*
22% Y-o-Y increase



23% ROCE



38% **Exports**



₹ 8,132 Cr Order Book



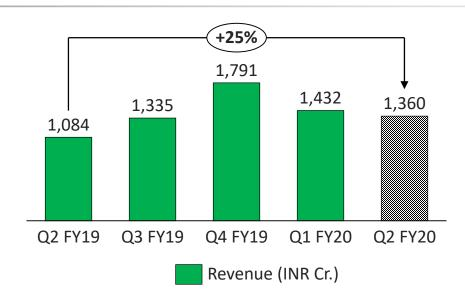
283
Patents

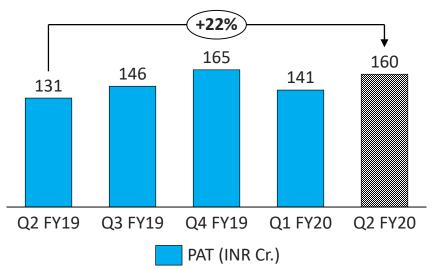


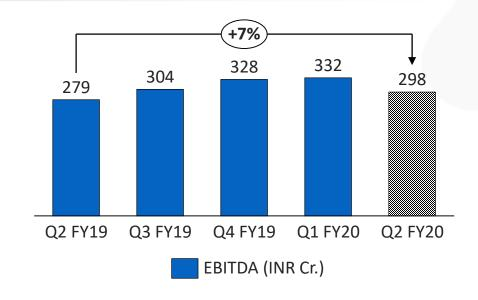
~20%
New Product to
Revenue

Delivering Sustainable Growth





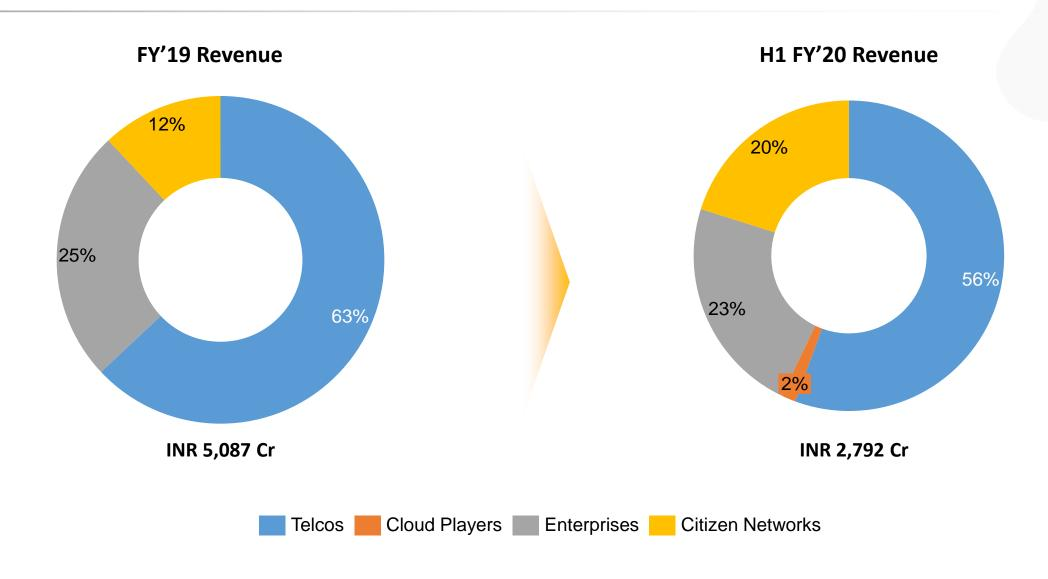




- Revenue Rs. 1,360 Cr. (25% y-o-y growth)
- EBITDA Rs. 298 Cr. (7% y-o-y growth)
- PAT Rs. 160 Cr. (22% y-o-y growth) inclusive of effect of change in Corporate Tax Rates in Q2

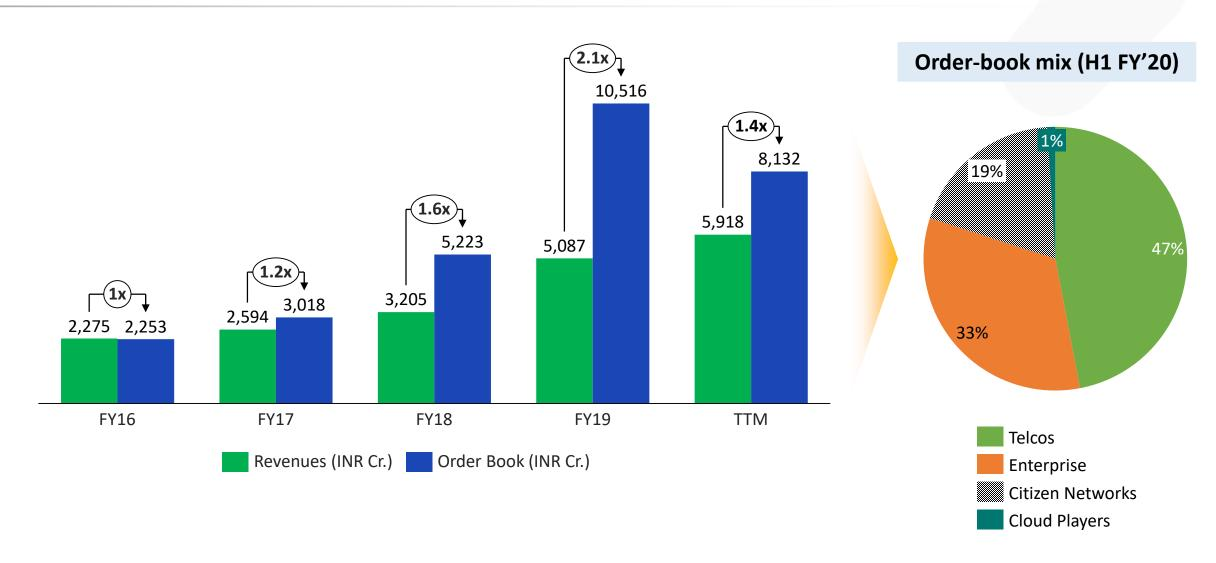
Diversified Customer Segment





Order Book is High on Priority for H2 FY'20





Financial Priorities under Strong Governance



Growth

- Profitable Organic Growth
- EPS accretive strategic acquisitions
- Commitment to R&D and Talent

Earnings

- Drive sustainable EPS growth
- Attain earning objectives across economic cycles
- ROCE > 25%

Capital Allocation

- Focus on Free Cash Flow Generation
- Sound Leverage and Working Capital Ratio
- Stated dividend policy with consistent returns to shareholders

Strong Corporate Governance

Financial Performance

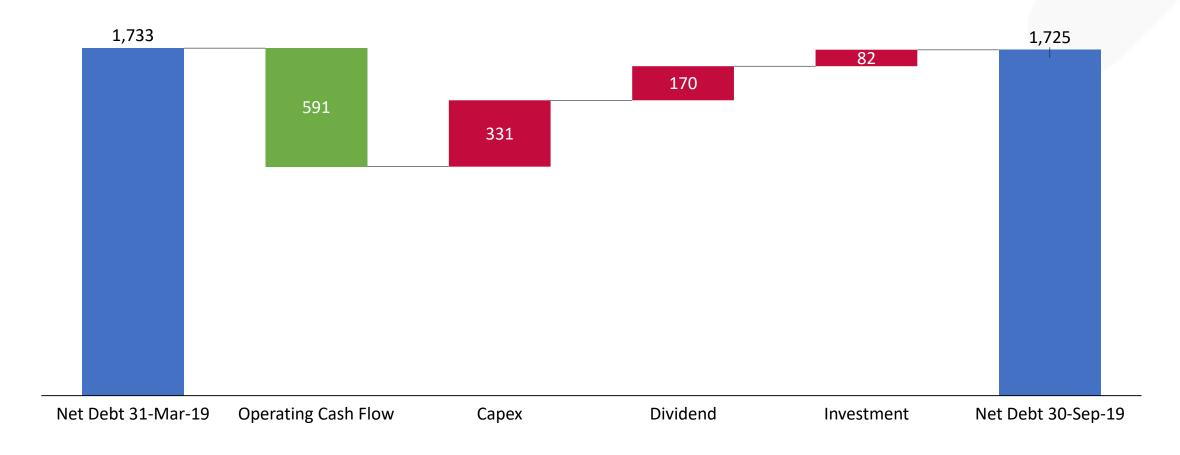


P&L (INR Cr.)	FY'19	H1 FY'20	Q2 FY'20
Revenue	5,087	2,792	1,360
EBIDTA	1,164	630	298
EBITDA %	23%	23%	22%
Depreciation	195	143	75
EBIT	969	486	223
Interest	105	106	60
PBT	864	380	163
Tax	278	77	3
Net Income (After Minority Interest)	563	301	160
ROCE %	34%	25%	23%

Balance Sheet (INR Cr.)	FY'19	Q2 FY'20
Net Worth	1,815	1,890
Net Debt	1,733	1,725
Total	3,548	3,615
Fixed Assets	2,356	2,524
Goodwill	107	166
Net Working Capital	1,085	925
Total	3,548	3,615

Debt Profile and Cash Flows





- ✓ Net Debt to Equity consistent at less than 1x
- ✓ Positive Free Cash Flow Generation of Rs. 260 Crore in H1 FY'20

ESG Updates | H1 FY'20





Tribal locations in Silvassa now receiving quality healthcare from 24 in FY 18-19



5,300 MT

CO₂ emissions reduced through SURE packaging



99% Efficient

Rakholi OFC Plant Zero
Waste Landfill best
practices being replicated
across manufacturing
locations



1st

Communication on Progress published on the UN Global Compact website



37,000+

Lives impacted through Education initiatives



10

Awards won for excellence in CSR & Sustainability



16 SHGs

Comprising of over 200 women created through the Jeewan Jyoti programme





STERLITE TECHNOLOGIES LIMITED (CIN: L31300MH2000PLC269261)

CONSOLIDATED FINANCIAL RESULTS FOR THE QUARTER AND HALF YEAR ENDED SEPTEMBER 30, 2019

(Rs. in Crores except earning per share)

		Quarter ended		Half Year ended		Year ended	
Particulars	Sep 19 (Unaudited)	June 19 (Unaudited)	Sep 18 (Unaudited)	Sep 19 (Unaudited)	Sep 18 (Unaudited)	Mar 19 (Audited)	
Revenue from operations	1,359,69	1,431.99	1,084.34	2,791.68	1,961.23	5,087.26	
Other income	9.14	8.74	5.98	17.88	13.23	35.85	
Total Income	1,368.83	1,440.73	1,090.32	2,809.56	1,974.46	5,124.12	
Total Expenditure	1,205.94	1,223.23	884.58	2,429.17	1,584.42	4,260.58	
Cost of materials consumed	622.67	666.31	438.71	1,288.98	708 32	2,591.32	
Puchase of stock-in-trade	2.08	0.12	3.34	2.20	8.80	30.58	
(Inc) / Dec in finished goods, stock-in-trade & WIP	27.73	40.59	(8.35)	68.32	50.45	(134 57	
Employee benefits expense	166.67	146.25	134.33	312.92	226.87	511 23	
Finance Costs	59.72	46.28	24.37	106.00	47.42	105.49	
Depreciation and amortisation expense	75.04	68.34	49.16	143.38	93.95	194.98	
Other expenses	252 03	255.34	243.02	507.37	448.61	961.65	
Profit before tax & share of net profits of investments accounted using equity method	162.89	217.50	205.74	380.39	390.04	863.64	
Share of Profit / (Loss) of Joint Venture and Associate Company	100		-	*	*	F-100-4	
Profit before tax	162.89	217.50	205.74	380.39	390.04	863.64	
Tax expense :	3,33	73.32	65.17	76.65	120.01	278.16	
Current tax	19.11	72.37	73.60	91.48	129.32	288.97	
Deferred tax	(15.78)	0.95	(8.43)	(14.83)	(9.31)	(10.81	
Net Profit after Tax & Share in Profit / (Loss) of Joint Venture and Associate Company	159.56	144.18	140.57	303.74	270.03	585,38	
Loss from discontinued operations (Refer Note 7)	(1.79)	(1.31)	(2.04)	(3.10)	(3.02)	(7.59	
Net Profit for the period	157.77	142.87	138.53	300.64	267.01	577.79	
Other Comprehensive Income						Million	
A. i) Items that will be reclassified to Profit or Loss	3.24	(46.14)	(38.90)	(42.90)	(5.68)	131.06	
ii) Income tax relating to these items	6.43	9,45	15.61	15.88	3.31	(46.39	
B. i) Items that will not be reclassified to Profit or Loss	AND LABORATED	1.35	10.01	1.35	0.01	(7.84	
ii) Income tax relating to these items				1.00		2.74	
Other comprehensive Income	9.67	(35.34)	(23.29)	(25.67)	(2.37)	79.57	
Total comprehensive Income for the period	167.44	107.53	115.24	274.97	264.64	657,36	
Net Profit attributable to	7785715			E 511		516 03100 000	
a) Owners of the Company	159,56	141.38	131,27	300.94	251,98	662.76	
b) Non controlling Interest	(1.79)	1.49	7.26	(0.30)	15.03	15.04	
Other Comprehensive Income attributable to	NEED TO THE					Na line (
a) Owners of the Company	11.01	(33.03)	(25.18)	(22 02)	(3.76)	80.40	
b) Non controlling Interest	(1.34)	(2.31)	1.89	(3.65)	1.39	(0.83	
Total comprehensive income attributable to		,_,,,,,		1-11-27		DE LEVEL IN	
a) Owners of the Company	170.57	108.35	106.09	278.92	248.22	643,15	
b) Non controlling Interest	(3.13)	(0.82)	9.15	(3.95)	16.42	14.21	
Paid-up Equity CapItal (Face value Rs.2 per share)	80.74	80.52	80.45	80.74	80.45	80.51	
Other equity including debenture redemption reserve		00.02				1,638.79	
Earning Per Share (Rs.)- Basic	3.96	3.51	3.27	7.47	6.28	14.00	
Earning Per Share (Rs.)- Diluted	3.92	3.47	3.23	7.39	6.21	13.83	

For STERLITE TECHNOLOGIES LIMITED

DR. ANAND AGARWAL





STERLITE TECHNOLOGIES LIMITED

(CIN: L31300MH2000PLC269261)
STANDALONE FINANCIAL RESULTS FOR THE QUARTER AND HALF YEAR ENDED SEPTEMBER 30, 2019

	(C-XV)	Quarter ended			Half Year ended	
Particulars	Sep 19 (Unaudited)	June 19 (Unaudited)	Sep 18 (Unaudited)	Sep 19 (Unaudited)	Sep 18 (Unaudited)	Mar 19 (Audited)
Revenue from operations	1,263.66	1,344.82	1,015.57	2,608.48	1,842.78	4,862.63
Other income	7.71	9.70	6.28	17.41	12.51	34.84
Total Income	1,271.37	1,354.52	1,021.85	2,625.89	1,855.29	4,897.47
Total Expenditure	1,108.19	1,145.10	856.13	2,253.29	1,535.49	4,086.15
Cost of materials consumed	595.26	665.72	444.41	1,260.98	708.92	2,583.40
Puchase of stock-in-trade	2.08	0.12	9.67	2.20	15.13	30.58
(Inc) / Dec in finished goods, stock-in-trade & WIP	30.27	25.17	1.06	55.44	74.17	(110.47)
Employee benefits expense	138.99	121.91	112.25	260.90	196.80	439.55
Finance Costs	56.88	42.94	21.56	99.82	44.21	95.25
Depreciation and amortisation expense	61.02	55.75	42.62	116.77	84.13	167.79
Other expenses	223.69	233.49	224.56	457.18	412.13	880.05
Profit before tax	163.18	209.42	165.72	372.60	319.80	811.32
Tax expense :	3.21	71.79	57.69	75.00	107.28	276.09
Current tax	19.50	68.01	62.46	87.51	113.42	270.99
Deferred tax	(16.29)	3.78	(4.77)	(12.51)	(6.14)	5.10
Net profit for the period	159.97	137.63	108.03	297.60	212.52	535.23
Other Comprehensive income						STATE WILL
A. i) Items that will be reclassified to Profit or Loss	(7.63)	(27.04)	(44.67)	(34.67)	(9.47)	132.77
ii) Income tax relating to these items	6.43	9.45	15.61	15.88	3.31	(46.39)
B. i) Items that will not be reclassified to Profit or Loss	100 000	1.35		1.35		(7.84)
ii) Income tax relating to these items	展制的 改造市		-			2.74
Other comprehensive income	(1.20)	(16.24)	(29.06)	(17.44)	(6.16)	81.28
Total comprehensive income for the period	158.77	121.39	78.97	280.16	206.36	616.51
Paid-up Equity Capital (Face value Rs.2 per share)	80.74	80.52	80.45	80.74	80.45	80.51
Earning Per Share (Rs.)- Basic	3.97	3.42	2.69	7.39	5.29	13.32
Earning Per Share (Rs.)- Diluted	3.93	3.38	2.66	7.31	5.23	13.16
Debenture Redemption Reserve					-	75.00
Other equity including debenture redemption reserve						1,507.70
Debt equity ratio (Refer note 9)	DETTO TO LINE OF			0.93	1.23	0.96
Debt service coverage ratio (Refer note 9)				3.47	3.97	5.04
Interest Service coverage ratio (Refer note 9)	20 5 100			4.73	8.23	9.52

For STERLITE TECHNOLOGIES LIMITED

DR. ANAND AGARWAL GEO & WHOLE TIME DIRECTOR





STERLITE TECHNOLOGIES LIMITED (CIN: L31300MH2000PLC269261) CONSOLIDATED BALANCE SHEET AS AT SEPTEMBER 30, 2019

	Half year ended	(Rs. In Crores Year ended
Particulars	30 Sep 2019	31 March 2019
	(Unaudited)	(Audited)
ASSETS	Sign Saladi.	
I. Non-current assets		
(a) Property Plant & Equipment	2,760.85	2,317.46
(b) Capital work in progress	153.86	419.44
(c) Goodwill (Refer note 6 & 14)	166.19	107.35
(d) Other Intangible Assets	69.34	43.06
(e) Financial Assets	THE PLANT OF THE PARTY OF THE P	
(i) Investments	35.42	35.30
(ii) Trade Receivables	1.57	1.76
(iii) Loans	15.61	42.69
(iv) Other Non-current Financial Assets	36.83	42.40
(f) Other Non-current Assets	21.52	24.74
Total Non-current Assets	3,261.19	3,034.20
II. Current Assets		
(a) Inventories	501.75	589.65
(b) Financial Assets	301.13	309.03
	167.68	100.17
(i) Investments	1,742.62	1,354.86
(ii) Trade receivables (iii) Cash and cash equivalents	136.25	1,354.80
	78.95	90.39
(iv) Other bank balances (v) Other current financial assets	66.16	90.39
(c) Contract Assets	740.17	1,093.51
(d) Other current assets	341.99	393.07
(e) Assets classified as held for sale	116.77	113.82
(c) Assets desiring as field for said		110.02
Total Current Assets	3,892.34	3,978.08
Total Assets	7,153,53	7,012.28
EQUITY AND LIABILITIES		
Equity		
Equity share capital	80.74	80,51
Other Equity	1,711.99	1,638.79
Equity attributable to shareholders	1,792.73	1,719.30
Non-Controlling Interest For STERLITE TECHNOLOGIES LIMITED	97.64	95.40
Total Equity	1,890.37	1,814.70
Total Equity Liabilities DR ANAND ACADMAL		
DIV. ANAMO AGARWAI		
1. Non-current liabilities CEO & WHOLE TIME DIRECTOR		
(a) Financial Liabilities	040.00	204.04
(i) Borrowings	812.35	934.84
(ii) Lease liabilities	100.96	44.00
(iii) Other financial liabilities	33.37 37.64	14.88 32.35
(b) Employee benefit obligations (c) Provisions	0.76	1.01
(d) Deferred tax liabilities (net)	43.79	74.39
Total Non-current Liabilities	1,028.87	1,057.47
II. Current Liabilities	TO SHALL	
(a) Financial Liabilities		
(i) Borrowings	780.94	982.69
(ii) Trade payables	186	00.44
(A) total outstanding dues of micro enterprises and small enterprises	1.78	92.44
(B) total outstanding dues of creditors other than micro enterprises and small enterprises	1,971.06	1,820.31
(iii) Lease liabilities	16.44	700 54
(iv) Other financial liabilities (b) Contract liabilities	970.23	708.54
(b) Contract liabilities (c) Other expend liabilities	212.77	270.36
(c) Other current liabilities	106.98	81.77
(d) Employee benefit obligations	19,20	22.34
(c) Other current liabilities (d) Employee benefit obligations (e) Provisions (f) Current Tax Liabilities (Net)	10.50	11.46
(iii) Lease liabilities (iv) Other financial liabilities (b) Contract liabilities (c) Other current liabilities (d) Employee benefit obligations (e) Provisions (f) Current Tax Liabilities (Net) (g) Liabilities directly associated with assets classified as held for sale	46,38	55.38
(g) Liabilities directly associated with assets classified as held for sale Total Current Liabilities	98.01 4,234.29	94.82 4,140.11
Total Current Liabilities	4,204.29	4,140.11



STERLITE TECHNOLOGIES LIMITED (CIN: L31300MH2000PLC269261) STANDALONE BALANCE SHEET AS AT SEPTEMBER 30, 2019

(Rs. In Crores)

			(Rs. In Crores
		Half year ended	Year ended
Particulars		30 Sep 2019	31 March 2019
		(Unaudited)	(Audited)
ASSETS			The second second
I. Non-current assets		45 A 97 (4) 11 i	
(a) Property Plant & Equipment		2,170.27	1,750.31
		136.03	413.87
(b) Capital work in progress		250000000000000000000000000000000000000	
(c) Goodwill (Refer Note 6)		29,48	44.29
(d) Other Intangible Assets		28:10	14.00
(e) Financial Assets		200	
(i) Investments		255.46	164.46
(ii) Trade Receivables		1.57	1.70
(iii) Loans		90,50	115.63
(iv) Other Non-current Financial Asse	ets	36.79	42.3
(f) Other Non-current Assets		20.22	- 20.62
Total Non-current Assets		2,768.42	2,567.31
II. Current Assets			
(a) Inventories		345.33	381.0
(b) Financial Assets		STATE OF THE PARTY	
(i) Investments		167.50	100.00
(ii) Trade receivables		1,543.99	1,178.7
(iii) Cash and cash equivalents		60.20	58.43
(iv) Other bank balances		77.48	88.93
(v) Other current financial assets		63.32	97.95
(c) Contract Assets		732.53	1,093.02
(d) Other current assets		324.06	332.20
(e) Assets classified as held for sale		28.27	28.2
Total Current Assets		3,342.68	3,358.58
		6,111,10	
Total Assets			5,925.89
EQUITY AND LIABILITIES		EST SE	
Equity Equity share capital	For STERLITE TECHNOLOGIES LIMITED	80.74	80.51
Other Equity	TO STEILE LEGUNOLOGIES FIMILED	1,607.87	1,507.70
Total Equity	anno	1,688.61	1,588.21
Liabilities			
Liabilities	DR. ANAND AGARWAL CEO & WHOLE TIME DIRECTOR	STATE OF THE STATE	
I. Non-current liabilities	CEO & WHOLE TIME DIRECTOR	200 125	
(a) Financial Liabilities		400.19	581.7
(i) Borrowings			361.7
(ii) Lease fiabilities		89.19	44.0
(iii) Other financial liabilities		10.65	14.8
(b) Employee benefit obligations		37.64	32.3
(c) Provisions		0.47	0.7
(d) Deferred tax liabilities (net)		43.74	72.13
		581.88	701.79
Total Non-current Liabilities			
Total Non-current Liabilities			
Total Non-current Liabilities			
Total Non-current Liabilities II. Current Liabilities (a) Financial Liabilities			
Total Non-current Liabilities II. Current Liabilities (a) Financial Liabilities (i) Borrowings		651,76	797.41
Total Non-current Liabilities II. Current Liabilities (a) Financial Liabilities (i) Borrowings (ii) Trade payables		651,76	
Total Non-current Liabilities II. Current Liabilities (a) Financial Liabilities (i) Borrowings (ii) Trade payables (A) total outstanding dues of mice	ero enterprises and small enterprises	651.76 1.78	92.30
Total Non-current Liabilities II. Current Liabilities (a) Financial Liabilities (i) Borrowings (ii) Trade payables (A) total outstanding dues of mic (B) total outstanding dues of creating the control of the control	ero enterprises and small enterprises ditors other than micro enterprises and small enterprises	651.76 1.78 1,862.08	92.3
Total Non-current Liabilities II. Current Liabilities (a) Financial Liabilities (i) Borrowings (ii) Trade payables (A) total outstanding dues of mice		651.76 1.78 1,882.08 14.94	92.30 1,717.6
Total Non-current Liabilities II. Current Liabilities (a) Financial Liabilities (i) Borrowings (ii) Trade payables (A) total outstanding dues of mic (B) total outstanding dues of creating dues dues due creating dues dues due creating dues due creating dues due	ditors other than micro enterprises and small enterprises	651.76 1.78 1.882.08 14.94 926.44	92.3 1,717.6 629.6
Total Non-current Liabilities II. Current Liabilities (a) Financial Liabilities (i) Borrowings (ii) Trade payables (A) total outstanding dues of mic (B) total outstanding dues of cre (iii) Lease liabilities	ditors other than micro enterprises and small enterprises	651.76 1.78 1,882.08 14.94	92.3 1,717.6 629.6 269.3
Total Non-current Liabilities II. Current Liabilities (a) Financial Liabilities (i) Borrowings (ii) Trade payables (A) total outstanding dues of mic (B) total outstanding dues of cre (iii) Lease liabilities (iv) Other financial liabilities	ditors other than micro enterprises and small enterprises	651.76 1.78 1.882.08 14.94 926.44	92.3 1,717.6 629.6 269.3
Total Non-current Liabilities II. Current Liabilities (a) Financial Liabilities (i) Borrowings (ii) Trade payables (A) lotal outstanding dues of mic (B) lotal outstanding dues of cre (iii) Lease liabilities (iv) Other financial liabilities (b) Contract liabilities	ditors other than micro enterprises and small enterprises	651.76 1.78 1.882.08 14.94 926.44 212.77	92.3 1,717.6 629.6 269.3 49.5
Total Non-current Liabilities II. Current Liabilities (a) Financial Liabilities (i) Borrowings (ii) Trade payables (A) lotal outstanding dues of mic (B) lotal outstanding dues of cre (iii) Lease liabilities (iv) Other financial liabilities (b) Contract liabilities (c) Other current liabilities	ditors other than micro enterprises and small enterprises	651.76 1.78 1,882.08 14.94 926.44 212.77 82.04	92.3 1,717.6 629.6 269.3 49.5 14.5
Total Non-current Liabilities II. Current Liabilities (a) Financial Liabilities (i) Borrowings (ii) Trade payables (A) lotal outstanding dues of mic (B) lotal outstanding dues of cre (iii) Lease liabilities (iv) Other financial liabilities (b) Contract liabilities (c) Other current liabilities (d) Employee benefit obligations	ditors other than micro enterprises and small enterprises	651.76 1.78 1,862.08 14.94 926.44 212.77 82.04 11.92	92.30 1,717.69 629.66 269.3 49.59 14.52 9.96
Total Non-current Liabilities II. Current Liabilities (a) Financial Liabilities (i) Borrowings (ii) Trade payables (A) lotal outstanding dues of mid (B) lotal outstanding dues of cre (iii) Lease liabilities (iv) Other financial liabilities (b) Contract liabilities (c) Other current liabilities (d) Employee benefit obligations (e) Provisions		651.76 1.78 1,882.08 14.94 926.44 212.77 82.04 11.92 10.50	797.48 92.30 1,717.69 629.66 269.31 49.56 14.52 9.96 55.36
Total Non-current Liabilities II. Current Liabilities (a) Financial Liabilities (i) Borrowings (ii) Trade payables (A) total outstanding dues of mid (B) total outstanding dues of cre (iii) Lease liabilities (iv) Other financial liabilities (b) Contract liabilities (c) Other current liabilities (d) Employee benefit obligations (e) Provisions (f) Current Tax Liabilities (Net)	ditors other than micro enterprises and small enterprises	551.76 1.78 1,862.08 14.94 926.44 212.77 82.04 11.92 10.50 46.38	92.3 1,717.6 629.6 269.3 49.5 14.5 9.9



STERLITE TECHNOLOGIES LIMITED (CIN: L31300MH2000PLC269261) CONSOLIDATED STATEMENT OF CASH FLOWS FOR THE HALF YEAR ENDED 30 SEPTEMBER 2019

		(Rs. in crores, unless otherwise stated			
Particulars	For the half year ended September 30, 2019	For the half year ended September 30, 2018			
A O	(Unaudited)	(Unaudited)			
A. Operating activities					
Profit before tax	A PASTADO ANTENIA				
From continuing operations	380.39	390.04			
From discontinued operation	(3.10)	(3.02)			
	377.29	387.02			
		007.02			
Adjustments to reconcile profit before tax to net cash flows	THE PARTY OF THE P				
Depreciation and impairment of property, plant & equipment	122.25	76.28			
Amortization & impairment of intangible assets	21,06	17.63			
Depreciation of investment properties	0.07	0.04			
Provision for doubtful debts and advances	4.96	2.46			
Bad debts / advances written off	0.27	0.88			
(Profit) / Loss on sale of property, plant and equipment, net	(2.63)	1.07			
Rental income	(0.25)	(1.05)			
Employees stock option expenses	9.55	11.11			
Finance costs (including interest pertaining to Ind AS 116)	106.00	47.42			
Finance income	(5.26)	(9.89)			
Unrealized exchange difference	(1.26)	X7187/			
	254.76	145.95			
Operating profit before working capital changes	632.06	532.97			
Working capital adjustments:					
Increase/(decrease) in trade payables	62.64	144.77			
Increase (decrease) in long-term provisions	(0.25)	(22.93)			
Increase/(decrease) in short-term provisions	(0.93)	(17.14)			
Increase/(decrease) in other current liabilities	13.86	37.38			
Increase/(decrease) in contract liabilities	(56.54)	76.35			
Increase/(decrease) in other current financial liabilities	(25.84)	(95.12)			
Increase/(decrease) in other non-current financial liabilities	1.09	6.91			
Increase/(decrease) in current employee benefit obligations	(3,14)	0.11			
Increase/(decrease) in non-current employee benefit obligations	5.29	1.19			
Decrease/ (increase) in trade receivable	(380.16)	(149.42)			
Decrease/ (increase) in non-Current trade receivable	0.19	1.39			
Decrease/ (increase) in inventories	92.29	(22.84)			
Decrease/ (increase) in long-term loans	27.07	(6.23)			
Decrease/ (increase) in other current financial assets	4.01	8.49			
Decrease/ (increase) in other non-current financial assets	1.23	(0.48)			
Decrease/ (increase) in other current assets	42.67	98.62			
Decrease/ (increase) in contract assets	353.34	(121.48)			
Decrease/ (increase) in other non-current assets	0,33	4.78			
Change in working capital	137.15	(55.65)			
Cash generated from operations	769.20	477.32			
Income tax paid (net of refunds)	(97.44)	(72.54)			
Net cash flow from operating activities	671.76	404.78			
A STATE OF THE STA	None District Control of the Control	THE STREET			

For STEREITE TECHNOLOGIES LIMITED

DR. ANAND AGARWAL

CEO & WHOLE TIME DIRECTOR







STERLITE TECHNOLOGIES LIMITED
(CIN: L31300MH2000PLC269261)
CONSOLIDATED STATEMENT OF CASH FLOWS FOR THE HALF YEAR ENDED 30 SEPTEMBER 2019

		s, unless otherwise stated) For the half year ended	
Particulars	September 30, 2019 (Unaudited)	September 30, 2018 (Unaudited)	
B. Investing activities			
Purchase of property, plant & equipments	(331.59)	(625.36	
Receipt of government grant for investment in property, plant & equipments	NS S X VISTOR	28.82	
Purchase of intangible assets	(32.53)	(2.96	
Proceeds from sale of property, plant & equipment	36.92	1.78	
Investment in subsidiaries, net of cash acquired	(82.28)	(366.17	
Proceeds from sale of investments	1.35	*	
Purchase of current investments	(167.67)	(117.00	
Proceeds from current investments	100.00	155.00	
Investment in bank deposits (having original maturity of more than three months)	11.56	7.50	
Redemption of bank deposits (having original maturity of more than three months)	0.49	2.16	
Unpaid dividend	(0.65)	(0.01	
Rental income	0.25	1.05	
Interest received (finance income)	5.39	10.00	
interest reserved (interest incenter)	TO A STATE OF THE	10.00	
Net cash flow used in investing activities	(458,76)	(905.19	
C. Financing activities			
Proceeds of long term borrowings	282.44	607.03	
Repayment of long term borrowings	(36.25)	29.10	
Proceeds/(repayment) from/of short term borrowings (net)	(198.72)	36.91	
Proceeds of issue of shares against employee stock options	0.23	0.25	
Interest paid (including interest pertaining to Ind AS 116)	(92.02)	(54.33	
Dividend paid on equity shares	(141.08)	(80.43	
Tax on equity dividend paid	(29.01)	(16.37	
Tax or equity dividend paid		(10.01	
Net cash flow used in financing activities	(214.41)	522.16	
Net increase/(decrease) in cash and cash equivalents	(1.41)	21.75	
Foreign exchange relating to cash and cash equivalents of Foreign operations	(2.65)	(0.61	
Cash and cash equivalents as at beginning of year	149.01	119.56	
Cash and cash equivalents as at year end	144.95	140.70	
Components of cash and cash equivalents:			
	September 30, 2019	September 30, 2018	
Balances with banks	136.22	135.71	
Cash in hand	0.03	0.26	
Total cash and cash equivalents	136.25	135.97	
Cash & cash equivalents from discontinued operation	8.70	4.73	

For STERLITE TECHNOLOGIES LIMITED

DR. ANAND AGARWAL
CEO & WHOLE TIME DIRECTOR







STERLITE TECHNOLOGIES LIMITED (CIN: L31300MH2000PLC269261) STANDALONE STATEMENT OF CASH FLOWS FOR THE HALF YEAR ENDED 30 SEPTEMBER 2019

(Ox in season impose athenvior stated

	(Rs. in crores, unless otherwise st For the half year ended For the half year ended		
Particulars	September 30, 2019 (Unaudited)	September 30, 2018 (Unaudited)	
A. Operating activities			
Profit before tax	372.60	319.80	
Adjustments to reconcile profit before tax to net cash flows			
Depreciation and impairment of property, plant & equipment	99.02	66.81	
Amortization & impairment of intangible assets	17.68	17.28	
Depreciation of investment properties	0.07	0.04	
Provision for doubtful debts and advances	4.96	2.09	
Bad debts / advances written off	0.27	0.88	
(Profil) / Loss on sale of property, plant and equipment, net	(2.55)	1.08	
Rental income	(0.25)	(1.05)	
Employees stock option expenses	9.55	11.11	
Finance costs (including interest pertaining to Ind AS 116)	99.82	44.21	
Finance income	(7.71)	(10.25)	
Unrealized exchange difference	(1,26)	(10.20	
and the second s	219,59	132.20	
Operating profit before working capital changes	592.19	452.00	
Norking capital adjustments:			
Increase/(decrease) in trade payables	85.51	104,51	
Increase/(decrease) in long-term provisions	(0.25)	(24.24)	
Increase/(decrease) in short-term provisions	0.54	(17.06)	
Increase/(decrease) in other current liabilities	32.45	(4.41)	
Increase/(decrease) in other current financial liabilities	(39,67)	(50.38	
Increase/(decrease) in contract liabilities	(56.54)	76:35	
Increase/(decrease) in other non-current financial liabilities	1.09	6.91	
Increase/(decrease) in non current employee benefit obligations	5.29	1.18	
Increase/(decrease) in current employee benefit obligations	(2.60)	1.56	
Decrease /(increase) in current trade receivable	(384.37)	(128.31)	
Decrease /(increase) in non current trade receivable	0.19	1.39	
Decrease /(increase) in inventories	35.68	4.73	
Decrease /(increase) in long-term loans	25.14	(15.69)	
Decrease/(increase) in other current financial assets	5.48	8.62	
Decrease/(increase) in contract assets	360.49	(121.48)	
Decrease /(increase) in other non-current financial assets	1.23	(0.06)	
Decrease /(increase) in other current assets	8.14	139.31	
Decrease/(increase) in other non-current assets	0.43	1.48	
Change in working capital	78.23	(15.59	
Cash generated from operations	670.42	436.41	
ncome tax paid (net of refunds)	(96.49)	(64.14)	
let cash flow from operating activities	573,93	372.27	

For STERLITE TECHNOLOGIES LIMITED

DR. ANAND AGARWAL CEO & WHOLE TIME DIRECTOR

* Punc *





STERLITE TECHNOLOGIES LIMITED (CIN: L31300MH2000PLC269261) STANDALONE STATEMENT OF CASH FLOWS FOR THE HALF YEAR ENDED 30 SEPTEMBER 2019

(Re in crores unless otherwise stated

		s, unless otherwise stated
Particulars	For the half year ended September 30, 2019	For the half year ended September 30, 2018
	(Unaudited)	(Unaudited)
B. Investing activities		
Purchase of property, plant and equipment	(236.99)	(494.79
Receipt of government grant for investment in property, plant & equipment		28.82
Purchase of intangible assets	(16.96)	(2.53
Proceeds from sale of property, plant and equipment	36.92	1.78
nvestment in subsidiaries	(91.00)	(40.1
nvestment in asset held for sale		(7.5
Purchase of current investments	(167.50)	(117.00
Proceeds of current investments	100,00	155.00
investment in bank deposits (having original maturity of more than three months)		(2.4)
Redemption of bank deposits (having original maturity of more than three months)	12.10	(Ac. 1)
Unpaid Dividend	(0.65)	2.82
Rental income	0.25	1.05
Proceeds from sale of investment in subsidiaries	1.35	1.00
Interest received (finance income)	7.85	10.36
interest received (intance income)	1,65	10.30
Net cash flow used in investing activities	(354.63)	(464.56
C. Financing activities		
Proceeds from long term borrowings	220.15	167.63
Repayment of long term borrowings	(36.25)	(29.10
Proceeds/(repayment) from/of short term borrowings (net)	(145.72)	97.29
Proceeds from issue of shares against employee stock options	0.23	0.25
interest paid (including interest pertaining to Ind AS 116)	(85.85)	(51.12
Dividend paid on equity shares	(141.08)	(80.30
DDT on equity dividend paid	(29.01)	(16.5
Net cash flow used in financing activities	(217.53)	88.14
Net increase/(decrease) in cash and cash equivalents	1.77	(4.15
Cash and cash equivalents as at beginning of year	58.43	69.20
Cash and cash equivalents as at year end	60.20	65.08
Components of cash and cash equivalents:		
The second secon	September 30, 2019	September 30, 201
	(Rs. in crores)	(Rs. in crores)
Balances with banks:	60.19	64.82
	0.01	0.23
Cash in hand	0.01	

For STERLITE TECHNOLOGIES LIMITED



Pune



Notes:

- 1. The above results have been reviewed by the Audit Committee. The Board of Directors at its meeting held on October 24, 2019 have approved the above results.
- 2. The above statement has been prepared in accordance with the Companies (Indian Accounting Standards) Rules, 2015 (Ind-AS) prescribed under section 133 of the Companies Act, 2013 and other recognised accounting practices and policies to the extent applicable.
- 3. The Company has only one operating segment which is Connectivity and Network Solutions (earlier known as "Telecom Products and Solutions"). Accordingly, separate segment information is not required to be disclosed.
- 4. During the year 2005-06, the CESTAT had upheld a demand of Rs. 188 crore (including penalties but excluding interest thereon) in a disputed Excise matter. The Company is contesting this case and the matter is pending for decision with the Hon'ble Supreme Court. The auditors have qualified their review report with respect to this matter stating their inability to quantify the amount of expected liability.
- 5. Effective April 1, 2019, the Group has adopted Ind AS 116 "Leases" using modified retrospective approach. Consequently, the Company has recorded lease liability of Rs. 124.30 crores calculated as the present value of the remaining lease payments discounted at the incremental borrowing rate. Right of use asset has been recognised at Rs. 108.27 crores determined at net of the amount calculated by applying the standard since the date of the commencement of lease and the resulting depreciation upto the date of adoption. The net effect of initial application of Ind AS 116 has been adjusted to retained earnings as on April 1, 2019.

Due to transition, the nature of expenses in respect of operating leases has changed from "lease rent" to "depreciation cost" and "finance cost" for the right-to-use assets and for interest accrued on lease liability respectively, and therefore these expenses for the current period are not comparable to the previous periods disclosed. The adoption of the standard did not have any material impact on the profit for the period as compared to previous periods.

6. During the year 2015-16, the Company had acquired 100% of the paid up equity share capital of Elitecore Technologies Private Limited ('ETPL'), a global telecom software product company, ETPL has been merged with the Company with the appointed date of September 29, 2015 under a scheme of amalgamation approved by Hon'ble Bombay High Court and Gujarat High Court (the "Scheme").

Goodwill (excess of purchase consideration over the aggregate book value of the net assets acquired) is being amortised over a period of five years, as per the Scheme. Ind-AS does not allow amortisation of goodwill, which amounted to Rs. 14.81 crore for the period. Consequently, the auditors have included an emphasis of matter paragraph in regards to this matter.

- 7. Loss from discontinued operations pertains to Maharashtra Transmission Communication Infrastructure Limited, a subsidiary of the company. During the previous year, management received a letter from Department of Telecommunication rejecting company's application for transfer of entity. The company has filed a letter seeking justification for such rejection. Pending response from the department, the company is committed to the sale of MTCIL post requisite regulatory approvals.
- 8. The Hon'ble Supreme Court of India vide its judgement and subsequent review petition has ruled in respect of compensation for the purpose of Provident Fund contribution under the Employee's Provident Fund Act. The Company has assessed possible outcomes of the judgement on determination of provident fund contributions and based on the Company's current evaluation, the Company believes that there will be no significant impact on its contributions to Provident Fund due to the Supreme Court judgement. The company will continue to monitor and evaluate its position based on future events and developments.
- 9. Formulae for computation of ratios are based on standalone financial results and balance sheet which are as follows: Debt Service Coverage Ratio = Earnings before interest and tax/ (interest expense + principal term loan repayment) Interest Service Coverage Ratio = Earnings before Interest and Tax /Interest Expense For Debt Service Coverage Ratio and Interest Service Coverage Ratio computation:
 - Earnings before interest and tax includes Profit Before Tax + Interest expense
 - Interest expenses include finance costs as per standalone Ind AS financial statements

For paid up debt capital and debt equity ratio computation:

- Debt includes long-term borrowings + short term borrowings + current maturities of long-term borrowings.
- Equity includes equity share capital and other equity as per standalone Ind AS financial statements
- 10. Credit rating for the existing Non-Convertible Redeemable Debentures (NCD) is ICRA AA Stable.
- 11. The Company has maintained minimum required assets cover ratio of 1.1 times as per debenture issue terms of non convertible debenture carrying interest @ 8.45% p.a. and @ 8.70% p.a. which signifies adequate security. Debentures are secured by way of first pari passu charge on entire movable fixed assets (both present and future) and mortgage of certain immovable fixed assets of the Company.

For STERLITE TECHNOLOGIES LIMITED

DR. ANAND AGARWAL
CEO & WHOLE TIME DIRECTOR



12. The Company has paid the interest on NCD on due dates. Details of previous and next due date of payment of interest and principal of NCDs are as follow:-

S.No.	Security Description	ISIN	Previous due date for payment		760000000000000000000000000000000000000	date for nent
	8.45% NCDs		Principal	Interest	Interest	Principal
	a. Series 1	INE089C07075	N.A.	22-Mar-19	20-Mar-20	20-Mar-20
	b. Series 2	INE089C07083	N.A.	22-Mar-19	20-Mar-20	22-Sep-20
2	8.70 NCDs	INE089C07091	N.A.	27-Mar-19	27-Mar-20	27-Apr-21

- 13. Pursuant to the announcement made by the Finance Ministry of the Government of India on September 20, 2019, the parent company, basis their current assessment, is expected to opt for a lower corporate tax rate as per section 115BAA of the Income Tax Act, 1961 as introduced by the Taxation Laws (Amendment) Ordinance, 2019 from financial year 2019-20 onwards. Accordingly, the parent company has recognised Provision for Income Tax for the half year ended September 30, 2019 and remeasured the Deferred Tax Liability basis the revised lower tax rate. The impact of the same has been recognised in the period ended September 30, 2019.
- 14. The Group, on 24th September 2019 (the "Acquisition date") has entered into definitive agreements to acquire 100% stake in Impact Data Solutions Group (IDS) comprising it's wholly owned subsidiary, Impact Data Solutions B.V. and a group company Vulcan Data Centre Solutions Limited. The Group has acquired 80% of the shares of IDS in for a purchase consideration of GBP 10.2 million subject to subsequent adjustment based on actual enterprise value as at December 31, 2019 calculated in accordance with the agreement. Further, the Group has an obligation to acquire the balance 20% over the next 2 to 5 years for a consideration based on an earn out model. Accordingly, the Company has recognised the liability with respect to the redemption amount.

The purchase price has been allocated to assets and liabilities on a provisional basis as per Ind AS 103 – Business Combinations resulting in provisional goodwill of GBP 8.54 million. Numbers of the current period are not comparable to the previous periods disclosed.

15. Previous period figures have been regrouped / rearranged wherever considered necessary.

Place: Pune

Date: October 24, 2019

Registered office: Sterlite Technologies Limited,

E 1, MIDC Industrial Area, Waluj, Aurangabad, Maharashtra, India - 431 136

www.sterlitetech.com Telephone: +91-240-2558400


Fax: +91-240-2564598

For STERLITE TECHNOLOGIES LIMITED

DR. ANAND AGARWAL
CEO & WHOLE TIME DIRECTOR







To, The Board of Directors, Sterlite Technologies Limited Godrej Millenium, 9, Koregaon Road, Pune-411 001.

- We have reviewed the unaudited consolidated financial results of Sterlite Technologies Limited (the "Parent"), its subsidiaries (the parent and its subsidiaries hereinafter referred to as the "Group"), jointly controlled entity and associate company for the quarter and half year ended September 30, 2019, which are included in the accompanying Consolidated Financial Results, the unaudited consolidated Balance Sheet as on that date and the unaudited consolidated Statement of Cash Flows for the half-year ended on that date (the "Statement"). The Statement is being submitted by the Parent pursuant to the requirement of Regulation 33 of the SEBI (Listing Obligations and Disclosure Requirements) Regulations, 2015, as amended (the "Listing Regulations"), which has been initialled by us for identification purposes. Attention is drawn to the fact that the consolidated figures for the Statement of Cash Flows for the period from April 01, 2018 to September 30, 2018, as reported in these financial results have been approved by the Parent's Board of Directors, but have not been subject to review.
- 2. This Statement, which is the responsibility of the Parent's Management and has been approved by the Parent's Board of Directors, has been prepared in accordance with the recognition and measurement principles laid down in Indian Accounting Standard 34 "Interim Financial Reporting" ("Ind AS 34"), prescribed under Section 133 of the Companies Act, 2013, and other accounting principles generally accepted in India. Our responsibility is to express a conclusion on the Statement based on our review.
- 3. We conducted our review of the Statement in accordance with the Standard on Review Engagements (SRE) 2410 "Review of Interim Financial Information Performed by the Independent Auditor of the Entity", issued by the Institute of Chartered Accountants of India. This Standard requires that we plan and perform the review to obtain moderate assurance as to whether the Statement is free of material misstatement. A review of interim financial information consists of making inquiries, primarily of persons responsible for financial and accounting matters, and applying analytical and other review procedures. A review is substantially less in scope than an audit conducted in accordance with Standards on Auditing and consequently does not enable us to obtain assurance that we would become aware of all significant matters that might be identified in an audit. Accordingly, we do not express an audit opinion.

We also performed procedures in accordance with the circular issued by the SEBI under Regulation 33 (8) of the SEBI (Listing Obligations and Disclosure Requirements) Regulations, 2015, as amended, to the extent applicable.

The Statement includes the results of the following entities:

Sr. No.	Name of the entity	Relationship
1.	Speedon Network limited	Subsidiary
2.	Maharashtra Transmission Communication Infrastructure Limited	Subsidiary
3.	Sterlite Telesystems Limited	Step down subsidiary
4.	Sterlite Global Ventures (Mauritius) Limited	Subsidiary
5.	Jiangsu Sterlite and Tongguang Fibre Co. Ltd	Step down subsidiary

Price Waterhouse Chartered Accountants LLP, 7th Floor, Tower A - Wing 1, Business Bay, Airport Koo Yerwada, Pune - 411 006

T: +91 (20) 41004444, F: +91 (20) 41006161

Registered office and Head office: Sucheta Bhawan, 11A Vishnu Digambar Marg, New Delhi 110 002

Price Waterhouse (a Partnership Firm) converted into Price Waterhouse Charlered Accountants LLP (a Limited Liability Partnership with LLP identity no LLPIN AAC-5001) with effect from July 25, 2014. Post its conversion to Price Waterhouse Chartered Accountants LLP, its ICAI registration number is 012754N/N500016 (ICAI registratio number before conversion was 012754N/N500016).

6.	Sterlite (Shanghai) Trading Company Limited	Subsidiary
7.	Sterlite Technologies UK Ventures Limited	Subsidiary
8.	Elitecore Technologies (Mauritius) Limited	Subsidiary
9.	Elitecore Technologies SDN. BHD	Subsidiary
10.	Sterlite Tech Holding Inc	Subsidiary
11.	Sterlite Technologies Inc	Step down Subsidiary
12.	Sterlite Technologies S.p.A	Subsidiary
13.	Metallurgica Bresciana S.p.A	Step down Subsidiary
14.	Sterlite Innovative Solutions Limited	Subsidiary
15.	Sterlite Tech Connectivity Solutions Limited	Subsidiary
16.	Sterlite Conduspar Industrial Limited	Jointly Controlled Entity
17.	MB Maanshan Special Cables Co. Ltd.	Associate Company
18.	Sterlite Tech Holdings (UK) Limited	Subsidiary
19.	Impact Data Solutions Limited	Step down subsidiary
20.	Impact Data Soultions B.V.	Step down subsidiary
21.	Vulcan Data Solutions Limited	Step down subsidiary

- 5. We draw your attention to Note 4 to the Statement, which states that the Parent in an earlier year received an order of CESTAT upholding a demand of Rs. 188 crores (including penalties but excluding interest) (Rs.188 crores as at March 31, 2019) in relation to an excise/customs matter. The Parent's appeal against this order with the Honourable Supreme Court has been admitted. Based on the current status and legal advice received, the management has recognised a provision amounting to Rs. 4.5 crores as on September 30, 2019 (Rs.4.5 crores as on March 31, 2019), in respect of this matter based on its best estimate. Pending disposal of the matter by the Honourable Supreme Court, we are unable to comment on the adequacy of the provision made towards the amount of excise/customs duty payable.
- 6. Based on our review conducted and procedures performed as stated in paragraph 3 above and based on the consideration of the audit report of the other auditor referred to in paragraph 8 below, except for the indeterminate effect of the matter referred in paragraph 5 above, nothing has come to our attention that causes us to believe that the accompanying Statement has not been prepared in all material respects in accordance with the recognition and measurement principles laid down in the aforesaid Indian Accounting Standard and other accounting principles generally accepted in India and has not disclosed the information required to be disclosed in terms of Regulation 33 of the Listing Regulations, including the manner in which it is to be disclosed, or that it contains any material misstatement.
- 7. We draw your attention to Note 6 to the Statement which describes that the Parent had recognised Goodwill on amalgamation during the financial year ended March 31, 2016, which is being amortised over a period of five years from the appointed date of September 29, 2015, in accordance with the accounting treatment prescribed under the Scheme of amalgamation approved by the Gujarat High Court.

Our conclusion is not modified in respect of above matter.

8. We did not review the interim financial information of one subsidiary included in the consolidated unaudited financial results, whose interim financial information reflect total assets of Rs. 564.25 crores and net assets of Rs. 360.30 crores as at September 30, 2019 and total revenue of Rs. 97.48 crores and Rs. 206.83 crores, total net profit/(loss) after tax of Rs. (4.47) crores and Rs. 3.03 crores and total comprehensive income/(loss) of Rs. (4.47) crores and Rs. 3.03 crores, for the quarter ended September 30, 2019 and for the period from April 01, 2019 to September 30, 2019, respectively, and cash flows (net) of Rs. (42.24) crores for the period from April 01, 2019 to September 30, 2019, as considered in the consolidated unaudited financial results. The interim financial information of this subsidiary have been reviewed by other auditors and their report dated October 16, 2019, vide which they have issued

an unmodified conclusion, have been furnished to us by the Management and our conclusion on the Statement, in so far as it relates to the amounts and disclosures included in respect of this subsidiary, is based solely on the reports of the other auditor and the procedures performed by us as stated in paragraph 3 above.

The above subsidiary is located outside India whose interim financial information has been prepared in accordance with accounting principles generally accepted in their country and which has been audited by other auditor under generally accepted auditing standards applicable in their country. The Parent's management has converted the interim financial information of above subsidiary located outside India from accounting principles generally accepted in their country to accounting principles generally accepted in India. We have reviewed these conversion adjustments made by the Parent's management. Our opinion in so far as it relates to the balances and affairs of this subsidiary located outside India is based on the report of other auditor and the conversion adjustments prepared by the management of the Parent and reviewed by us.

Our conclusion on the Statement is not modified in respect of the above matters.

9. The consolidated unaudited financial results includes the interim financial information of fourteen subsidiaries which have not been reviewed by their auditors, whose interim financial information reflect total assets of Rs. 1300.03 crores and net assets of Rs. 562.43 crores as at September 30, 2019 and total revenue of Rs.104.05 crores and Rs. 202.90 crores, total net profit/loss after tax of Rs. (0.42) crores and Rs. 6.35 crores and total comprehensive income of Rs. 4.70 crores and Rs. 11.47 crores for the quarter ended September 30, 2019 and for the period from April 01, 2019 to September 30, 2019, respectively, and cash flows (net) of Rs. 32.90 crores for the period from April 01, 2019 to September 30, 2019, as considered in the consolidated unaudited financial results. The consolidated unaudited financial results also includes the Group's share of net profit after tax of Rs. Nil and Rs. Nil and total comprehensive income of Rs. Nil and Rs. Nil for the quarter ended September 30, 2019 and for the period from April 01, 2019 to September 30, 2019, respectively, as considered in the consolidated unaudited financial results, in respect of one associate company and one jointly controlled entity, based on their interim financial information which have not been reviewed by their auditors. According to the information and explanations given to us by the Management, these interim financial information are not material to the Group.

Our conclusion on the Statement is not modified in respect of the above matter.

For Price Waterhouse Chartered Accountants LLP Firm Registration Number: 012754N/N500016

Pune October 24, 2019 Jeetendra Mirchandani

Partner

Membership Number: 048125

UDIN: 19048125AMARCT9092

To, The Board of Directors, Sterlite Technologies Limited Godrej Millenium, 9, Koregaon Road, Pune-411 001.

- 1. We have reviewed the unaudited financial results of Sterlite Technologies Limited (the "Company") for the quarter and half year ended September 30, 2019 which are included in the accompanying Standalone Financial Results, Standalone Balance Sheet as on that date and the Standalone Statement of Cash Flows for the half-year ended on that date (the "Statement"). The Statement has been prepared by the Company pursuant to Regulation 33 and Regulation 52 of the SEBI (Listing Obligations and Disclosure Requirements) Regulations, 2015, as amended (the "Listing Regulations, 2015"), which has been initialled by us for identification purposes. Attention is drawn to the fact that the Statement of Cash Flows for the corresponding period from April 01, 2018 to September 30, 2018 as reported in the Statement have been approved by the Board of Directors, but have not been subjected to review. The Statement is the responsibility of the Company's management and has been approved by the Board of Directors. Our responsibility is to issue a report on the Statement based on our review.
- 2. We conducted our review of the Statement in accordance with the Standard on Review Engagements (SRE) 2410 "Review of Interim Financial Information Performed by the Independent Auditor of the Entity", issued by the Institute of Chartered Accountants of India. This Standard requires that we plan and perform the review to obtain moderate assurance as to whether the Statement is free of material misstatement. A review of interim financial information consists of making inquiries, primarily of persons responsible for financial and accounting matters, and applying analytical and other review procedures. A review is substantially less in scope than an audit conducted in accordance with Standards on Auditing and consequently does not enable us to obtain assurance that we would become aware of all significant matters that might be identified in an audit. Accordingly, we do not express an audit opinion.
- 3. A review is limited primarily to inquiries of company personnel and analytical procedures applied to financial data and thus provides less assurance than an audit. We have not performed an audit and accordingly, we do not express an audit opinion.
- 4. We draw your attention to Note 4 to the Statement, which states that the Company in an earlier year received an order of CESTAT upholding a demand of Rs. 188 crores (including penalties but excluding interest) (Rs.188 crores as at March 31, 2019) in relation to an excise / customs matter. The Company's appeal against this order with the Honourable Supreme Court has been admitted. Based on the current status and legal advice received, the management has recognised a provision amounting to Rs. 4.5 crores as on September 30, 2019 (Rs.4.5 crores as on March 31, 2019), in respect of this matter based on its best estimate. Pending disposal of the matter by the Honourable Supreme Court, we are unable to comment on the adequacy of the provision made towards the amount of excise / customs duty payable.
- 5. Based on our review conducted as above, except for the indeterminate effect of the matter referred in paragraph 4 above nothing has come to our attention that causes us to believe that the Statement has not been prepared in all material respects in accordance with the applicable Accounting Standards prescribed under Section 133 of the Companies Act, 2013 and other recognised accounting practices and policies and has not disclosed the information required to be disclosed in terms of Regulation 33 and Regulation 52 of the Listing Regulations, 2015 including the manner in which it is to be disclosed, or that it contains any material misstatement.

Price Waterhouse Chartered Accountants LLP, 7th Floor, Tower A - Wing 1, Business Bay, Airport Road Yerwada, Pune – 411 006

T: +91 (20) 41004444, F: +91 (20) 41006161

Registered office and Head office: Sucheta Bhawan, 11A Vishnu Digambar Marg, New Delhi 110 002

Price Waterhouse (a Partnership Firm) converted into Price Waterhouse Chartered Accountants LLP (a Limited Liability Partnership with LLP Identity no: LLPIN AAC-5001) with effect from July 25, 2014. Post its conversion to Price Waterhouse Chartered Accountants LLP, its ICAI registration number is 012754N/N500016 (ICAI registration number before conversion was 012754N)

6. We draw your attention to Note 6 to the Statement which describes that the Company had recognised Goodwill on amalgamation during the financial year ended March 31, 2016, which is being amortised over a period of five years from the appointed date of September 29, 2015, in accordance with the accounting treatment prescribed under the Scheme of amalgamation approved by the Gujarat High Court. Our conclusion on the statement is not modified in respect of this matter.

> For Price Waterhouse Chartered Accountants LLP Firm Registration Number: 012754N/N500016

Jeetendra Mirchandani

Partner

Membership Number: 048125 UDIN: 19048125 ARRA CS 7806

Pune October 24, 2019